

Minnesota Livestock Profile

MN Total Agricultural Cash Receipts

• \$16.8 billion (ranks No. 5 among all U.S. states)

MN Livestock Cash Receipts

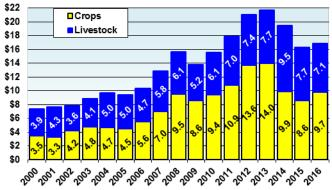
• \$7.1 billion (ranks No. 8 among all U.S. states)

MN Livestock Products – National Rankings

- No. 1 in turkeys raised
- No. 2 in hogs
- No. 5 in meat animals
- No. 8 in dairv
- No. 9 in cattle
- No. 10 in poultry and eggs

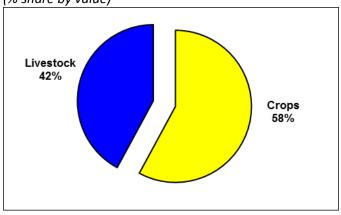
MN Crop & Livestock Production Trends

(Billion \$)



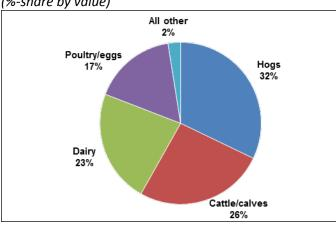
MN Crop & Livestock Production

(% share by value)



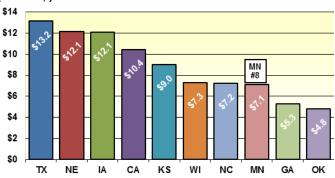
MN Livestock Production

(%-share by value)



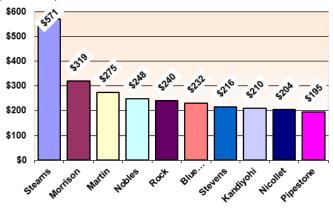
U.S. Livestock Production: Top 10 States

(Billion \$)



MN Livestock Production: Top 10 Counties

(Million \$)



Source: USDA-NASS/ERS



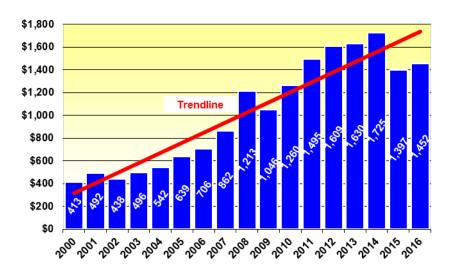
Minnesota Livestock Profile

Minnesota Livestock Exports

- Minnesota livestock exports reached \$1.5 billion in 2016 (latest data available).
- Livestock exports account for 20% of Minnesota's total agricultural exports.
- Pork is Minnesota's No. 1 livestock export product, with an export value of \$717 million, followed by dairy at \$219 million, beef at \$184 million, and poultry at \$162 million.
- Largest export markets for Minnesota livestock products:
 - o Top markets for pork: Japan, Mexico, China, Canada, South Korea
 - o Top markets for dairy: Mexico, Canada, China, Japan, South Korea
 - o Top market for beef: Japan, South Korea, Mexico, China, Canada
 - o Top market for poultry: Mexico; Canada, China, Taiwan, Japan

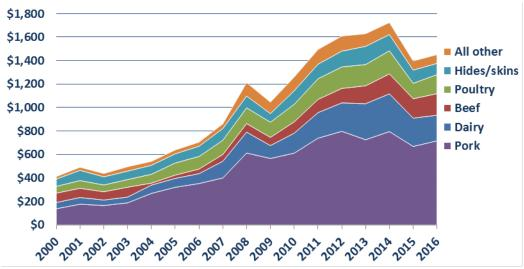
Minnesota Livestock Export Trend

(Million \$)



Minnesota Livestock Exports by Major Commodity

(Million \$)



Source: USDA/ERS